

bizhub сэбоі/сэбоі/сэбоі Color A3 multifunctional

bizhub C360i/C300i/C250i SPECIFICATION & INSTALL GUIDE RETHINK IT



Giving Shape to Ideas

| Table of Contents | |
|-------------------------------|----|
| Specifications | 3 |
| Duty Cycle | 5 |
| Environmental Requirements | 6 |
| Basic Configuration | 6 |
| Space Requirements | 7 |
| Accessories | 8 |
| Mixed Original Support | 27 |
| Standard Paper Tray Support | 27 |
| Print Controller (Standard) | 27 |
| Network Functions | 28 |
| Print Drivers | 28 |
| Scanning Function | 29 |
| Software Tools | 29 |
| Security | 30 |
| Paper Considerations | 31 |
| Paper Weight Conversion Chart | 31 |
| Paper Type Specifications | 32 |
| Recommended Paper Stocks | 34 |
| How to Build a System | 36 |
| Accessory Options | 42 |
| | |



BIZHUB C360I/C300I/C250I SPECIFICATIONS

| ТҮРЕ | FULL COLOR PRINTER/COPIER SCANNER |
|-------------------|--|
| Document Holder | Stationary (mirror scanning) |
| Photoconductor | OPC |
| Luminous Source | LED light-source illumination |
| Copying System | Laser electrostatic copy method |
| Developing System | Dry-2 component developing method |
| Resolution | Scanning: 600 x 600 dpi |
| | Printing: 1200 x 1200 dpi |
| Document Holder | Types: Sheets, books (2-page spreads), three-dimensional objects |
| | Size: Maximum 11" x 17" |
| | Weight: 4.5 lb. |
| Paper | Thin Paper (14 lb. to 15.5 lb.)* |
| | Plain Paper (16 lb. to 24 lb.) |
| | Plain Paper+ (24.25 lb. to 28 lb.) |
| | Thick Paper 1 (28.25 lb. to 32 lb.) |
| | Thick Paper 1+ (32.25 lb. to 41.75 lb.) |
| | Thick Paper 2 (42 lb. to 55.5 lb.) |
| | Thick Paper 3 (55.75 lb. to 68 lb.) |
| | Thick Paper 4 (68.25 lb. to 79.75 lb.)** |
| | Recycled Paper (16 lb. to 24 lb.) |
| | Special Paper (16 lb. to 24 lb.) |
| | Letterhead (16 lb. to 24 lb.) |
| | Color Paper (16 lb. to 24 lb.) |
| | 1-Sided Special Paper (16 lb. to 24 lb.) |
| | Banner Paper** (34 lb. to 55.5 lb.) |
| | OHP Transparencies**, envelopes***, |
| | label sheets**, tabs**, postcards** |
| | * Cannot be fed through the bypass tray. |
| | ** Can only be fed through the bypass tray; Monochrome copying/printing on transparencies is supported. |
| | Color copying/printing on transparencies is NOT supported |
| | *** Up to 10 envelopes can be fed from the Bypass Tray. Up to 70 envelopes can be fed from the 1st Tray. |
| Copy Sizes | 1st Tray: |
| 00000000 | 11" x 17" to 8.5" x 11", 5.5" x 8.5", 8" x 13", envelopes* |
| | 2nd Tray: |
| | 12.25" x 18" to 8.5" x 11", 5.5" x 8.5", 8" x 13"* |
| | Bypass Tray: |
| | bypass frag. 12" x 18" to 3.5" x 8.5", 12.25" x 18", 4" x 6", 8" x 13"*, Banner Paper |
| | * There are six Foolscap sizes: 220 x 330 mm (L), 8.5" x 13.5", 8.5" x 13" (L), 8.25" x 13 (L), 8.12" x 13.25" (L) and 8" x 13" (L). |
| | |
| | Any one of these sizes can be selected. For details, please consult with your authorized Konica Minolta Service representative. |

BIZHUB C360I/C300I/C250I SPECIFICATIONS

| DESCRIPTION | DESCRIPTION | | |
|-------------------------------|---|--|--|
| Paper Tray Capacity | 1 st Tray and 2 nd Tray: | | |
| | Thin Paper/Plain Paper/Recycled Paper/ | | |
| | Special Paper/Letterhead/Color Paper/ | | |
| | 1-Sided Special Paper: 500 sheets; | | |
| | Thick Paper 1/1+/2/3: 150 sheets; | | |
| | Postcard: 200 sheets (1 st Tray only) | | |
| | Envelopes: 70 sheets (1 st Tray only) | | |
| | Bypass Tray: | | |
| | Plain Paper/Recycled Paper/Special Paper/Let | erhead/Color Paper/1-Sided Special | |
| | Paper: 150 sheets; Thick Paper 1/1+/2/3/4/OH | P Transparencies*/Postcards/ | |
| | Tabs: 20 sheets; Envelopes: 10; Banner Paper/L | abel Sheets: 10 sheets | |
| | * Can only be fed through the bypass tray; Colo | r copying/printing on transparencies is supported. | |
| Copy Exit Tray Capacity | Thin Paper: 100 sheets | | |
| | Plain Paper: 250 sheets | | |
| | Thick Paper: 10 sheets | | |
| | Overhead Projection Transparencies*: 1 sheet | | |
| Warm-Up Time | Color and BW less than 13 (at room temperatu | re/73°F) | |
| Image Loss Width | Leading edge: 0.166" | | |
| | Trailing edge: 0.118" | | |
| | Rear edge: 0.118" | | |
| | Front edge: 0.118" | | |
| First Copy | C360i: Color - 6.1 sec.or less, B/W - 4.6 sec. or l | | |
| | C300i: Color - 6.7 sec.or less, B/W - 5 sec. or les | | |
| | C250i: Color - 6.9 sec.or less, B/W - 5.2 sec. or I | ess | |
| Print Speed* | bizhub C360i: | | |
| (Full Color/B&W) | Plain paper: 36 sheets/min. | | |
| (Simplex/Duplex) | Thick 1/Thick1+/Thick 2/Thick 3/Thick 4: 18 sheets/min. | | |
| | bizhub C300i: | | |
| | Plain paper: 30 sheets/min. | | |
| | Thick 1/Thick 1+/Thick 2/Thick 3/Thick 4: 18 sh | eets/min. | |
| | bizhub C250i: | | |
| | Plain paper: 25 sheets/min. | | |
| | Thick 1/Thick 1+/Thick 2/Thick 3/Thick 4: 18 sh | | |
| Print Speed (ppm)* | Color/B&W Single sided/plain paper: | Color/B&W double sided/plain paper: | |
| | Size C360i C300i C250i | Size C360i C300i C250i | |
| | 11" x 17" 18 15 15 | 11" x 17" 18 15 15 | |
| | 8.5" x 14" 20 17 17 | 8.5" x 14" 20 17 17 | |
| | 8.5" x 11"P 36 30 25 | 8.5" x 11"P 36 30 25 | |
| | 8.5" x 11"L 26 21 21 | 8.5" x 11"L 25 21 21 | |
| | 5.5" x 8.5"L 36 30 25 | 5.5" x 8.5"L 36 30 25 | |
| | 8" x 13"L 20 17 17 | 8" x 13"L 20 17 17 | |
| | *Using 1st Tray | *Using 1st Tray | |
| Magnification Ratios (Preset) | 1.0 (full size: 1.00 ± 0.5% or less) | | |
| | Enlarge: 121.4%, 129.4%, 154.5%, 200% | | |
| | Reduce: 78.5%, 73.3%, 64.7%, 50.0% | | |
| | Minimal: 93% | | |
| | Stored Zoom Ratios: 3 | | |
| | "Minimal" zoom ratio (90% to 99.9%) | | |

BIZHUB C360I/C300I/C250I SPECIFICATIONS

| ТҮРЕ | DIGITAL PRINTER/COPIER/SCANNER |
|---------------------------------|--|
| Multiple Copies | 1 to 9,999 sheets |
| Density Control | Copy Density: Manual Density Adjustment (9 Levels) |
| | Background Density: Automatic and Manual Density Adjustments (9 levels) |
| Power Requirements | 120V, 12 A, 60 Hz. |
| Power Consumption | 1.5 kW or less |
| TEC Value | C360i: .1.5 kWh |
| | C300i: .1.2 kWh |
| | C250i: 0.9 kWh |
| Dimensions (with control panel) | 24.2" (W) x 27" (D) x 31" (H) |
| Space requirements* | 36.9" (W) x 47.8" (D) x 30.7" (H) |
| Memory | 8 GB (Std.) |
| Solid State Drive | 256 GB (Std.) |
| Weight | Approx. 185 lb. |
| * The indicated space requirer | nents represent the space required to pull out the paper tray and the tray extension of the bypass tray and with the ADF open. |

DUTY CYCLE

bizhub C360i/C300i/C250i C360i: Up to 175,000 C300i: Up to 150,000 C250i: Up to 130,000 Maximum monthly copy/print volume supported under standard vendor supplied service. Defines the upper end of the expected customer volume for the device. Customers should consider multiple machines if average monthly volume approaches duty cycle on continual basis.



ENVIRONMENTAL REQUIREMENTS

| TYPE | DESCRIPTION | |
|-------------------------------|------------------------|--|
| Temperature | 50° F to 86° F | |
| Humidity | 15% to 85% | |
| Noise During Operation | C360i: 71.6 dB/71.8 dB | |
| (BW/Color) | C300i: 69.5 dB/70.0 dB | |
| | C250i: 67.8 dB/68.5 dB | |
| Noise During Feeder Operation | C360i: 68.4 dB or less | |
| (FS-536/FS-533) | C300i: 67.9 dB or less | |
| | C250i: 67.5 dB or less | |
| Noise During Standby | 32 dB or less | |
| Ozone Emission | Color: 3.0 mg/h | |
| | B & W: 1.5 mg/h | |

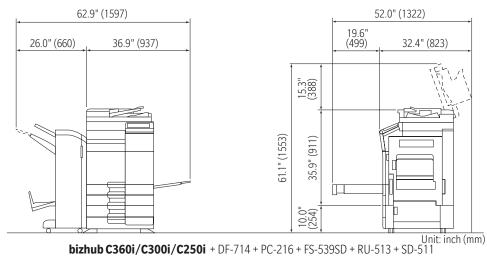
ELECTRICAL REQUIREMENTS

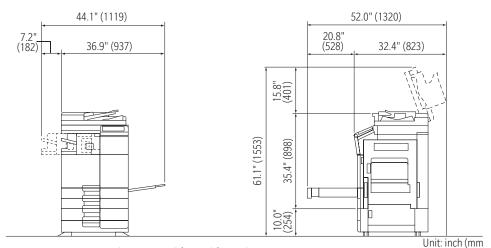
| TYPE | DESCRIPTION | |
|------------------------------------|---|---|
| Line Options | Dedicated | NEMA Diagram for 5-15R |
| Voltage | 110 V/120 to 127V | \square |
| Amperage | 12A | |
| Cycles | 60 | |
| NEMA Part No. | 5-15R | |
| Cord Length | 6.6 ft. | |
| Note: The main electrical outlet r | nust be located within 6.6 feet from the right rear c | corner of the bizhub C360i/C300i/C250i main unit. |

SAMPLE CONFIGURATION

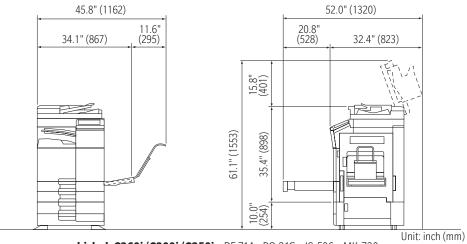


SPACE REQUIREMENTS





bizhub C360i/C300i/C250i + DF-714 + PC-216 + FS-533



bizhub C360i/C300i/C250i + DF-714 + PC-216 + JS-506 + MK-730

NOTICE: Be sure to allow a clearance of 8 inches (200 mm) or more at the back of this machine for the ventilation duct.

AUTOMATIC DUPLEX UNIT (STANDARD)

| Supported Paper Type | Thin Paper (14 lb. to 15.5 lb.) |
|----------------------|--|
| | Plain Paper (16 lb. to 24 lb.) |
| | Plain Paper+ (24.25 lb. to 28 lb.) |
| | Thick Paper 1 (28.25 lb. to 32 lb.) |
| | Thick Paper 1+ (32.25 lb. to 41.75 lb.) |
| | Thick Paper 2 (42 lb. to 55.5 lb.) |
| | Thick Paper 3 (55.75 lb. to 68 lb.) |
| | Recycled Paper (16 lb. to 24 lb.) |
| | Special Paper (16 lb. to 24 lb.) |
| | Letterhead (16 lb. to 24 lb.) |
| | Color Paper (16 lb. to 24 lb.) |
| upported Paper Size | 12.25" x 18" to 5.5" x 8.5"; 4" x 6"; SRA3; 8" x 13"*; |
| | Custom: (W) 3.9" to 12.625" x (L) 5.8" to 18" |
| ower Requirements | Supplied from main unit |
| | * There are six Foolscap sizes: 220 x 330 mm (L), 8.5″ x 13.5″, 8.5″ x 13″ (L), 8.25″ x 13 (L), 8.12″ x 13.25″ (L) and 8″ x 13″ (L). |
| | Any one of these sizes can be selected. For details, please consult with your authorized Konica Minolta Service representative. |

DF-714 DUAL SCANNER DOCUMENT FEEDER (OPTIONAL)



| Duplex Document Feeder |
|--|
| Sided Originals/Mixed Originals: 11" x 17" to 5.5" x 8.5" |
| d/Double-Sided: 9.25 lb. bond to 44 lb. bond |
| inal: 13.5 lb. bond to 34 lb. bond |
| n Paper (9.25 lb. to 13.063 lb.) |
| in Paper (13.25 lb. to 44 lb.) |
| in Paper (13.25 lb. to 44 lb.) |
| inal Plain Paper (13.25 lb. to 34 lb.) |
| neets (21.25 lb.)(Single-Sided/Double-Sided Originals) |
| /min (one-sided @ 200 dpi) (B&W/Color) |
| /min (double-sided @ 200 dpi) (B&W/Color) |
| min (one-sided @ 600 dpi) (B&W/Color) |
| |
| /min (double-sided @ 600 dpi) (B&W/Color) |
| /min (double-sided @ 600 dpi) (B&W/Color) om main unit. |
| |
| om main unit. |
| S i i i i i i |

DF-632 REVERSING AUTOMATIC DOCUMENT FEEDER (OPTIONAL)

| Туре | Reversing Automatic Document Feeder |
|------------------------|---|
| Supported Paper Size | 1-Sided/2-Sided Originals/Mixed Originals: 11" x 17"L to 5.5" x 8.5"P |
| Supported Paper Weight | Single-Sided/Double-Sided: 9.25 lb bond to 34 lb bond |
| | Mixed Original: 13.5 lb bond to 34 lb bond |
| | 1-Sided Thin Paper (9.25 lb to 13.063 lb) |
| | 1-Sided Plain Paper (13.25 lb to 34 lb) |
| | 2-Sided Plain Paper (13.25 lb to 34 lb) |
| | Mixed Original Plain Paper (13.25 lb to 34 lb) |
| Paper Capacity | Max. 100 sheets (21.25 lb.)(Single-Sided/Double-Sided Originals) |
| Scan Speed | 80 images/min (one-sided @ 200 dpi) (B&W/Color) |
| | 37 images/min (double-sided @ 200 dpi) (B&W/Color) |
| | 55 images/min (one-sided @ 600 dpi) (B&W/Color) |
| | 26 images/min (double-sided @ 600 dpi) (B&W/Color) |
| Power Requirements | Supplied from main unit. |
| Max. Power Consumption | 60.0 W or less |
| Dimensions (W x D x H) | 24.1" x 19.8" x 5.6" |
| Weight | Approximately 19.8 lb |

FK-514 FAX KIT

| Number of Stored Pages | 10,000 Pages (approx. 700 characters per page when 8.5" x 11" document is stored using fine resolution) |
|-------------------------------|---|
| Number of Fax Lines | 1 Fax Line (Standard); Add second FK-514 Fax Kit for dual line fax capabilities |
| Communication | ECM/Super G3 |
| Compatible Lines | PSTN, PBX |
| Scanning Line Density | Ultra Fine: 600 x 600 dpi |
| | Super Fine: 16 dot/mm x 15.4 line/mm, 400 x 400 dpi |
| | Fine: 8 dot/mm x 7.7 line/mm, 200 x 200 dpi |
| | Normal: 8 dot/mm x 3.85 line/mm |
| Modem Speed | 2.4 kbps-33.6 kbps |
| Compression | MH/MR/JBIG |
| Scanning/(Sending) Paper Size | Original Glass: Max. 11" x 17" |
| | ADF: 11" x 39" (Normal, Fine, Super Fine) |
| | 11″ x 17″ (Ultra Fine, Manual TX) |
| Recording Paper Size | 11″ x 17″ to 5.5″ x 8.5″ |
| Transmission Speed | Less than 2 sec. (A4, V.34, 33.6 Kbps, JBIG) |
| Scan Speed | 2 sec. (Letter/Fine Mode) |
| Number of Abbr. Dial | 2,000 |
| Number of Program Dial | 400 |
| Number of Group Dial | 100 (Up to 500 destinations per group) |
| Sequential Multiple | Max. 600 |
| | Station Transmission |
| Transmitting Functions | 2-in-1 TX, Mixed Original, F-Code Transmission, Frame Erase Transmission, Sharpness, Header/Footer, Memory Transmission, |
| | Quick Memory Transmission, Timer Transmission, Incomplete Transmission Hold, Manual Transmission, Confidential Transmission, |
| | Password Transmission, Polling Transmission, Bulletin Function, Relay Transmission, Fax Forwarding Function, Overseas TX, V.34 OFF, |
| | ECM OFF |
| Receiving Functions | Duplex Print (RX), Manual Reception, Confidential Reception, Memory Reception, Polling Reception, Bulletin Function, Fax |
| | Forwarding (to any destination stored in the Address Book), TSI Routing (to any destination stored in the Address Book). |
| OC-511 ORIGINAL COVER | |

Туре

Original Cover/Platen Cover

9

FK-515 FAX KIT

| Number of Stored Pages | 10,000 Pages (including all Scan/Box/Printer/Fax Documents) |
|--|---|
| Number of Fax Lines | Add 1st FK-515 for 3rd Fax Line (Optional); Add 2nd FK-515 for 4th Fax Line (Optional); Must add two FK-514 Fax Kits first for single and |
| | dual line capabilities before you can add lines 3 and 4. FK-515 requires MK-742 Mount Kit (only one MK-742 Mount Kit required) |
| Communication | ECM/Super G3 |
| Compatible Lines | PSTN, PBX |
| Scanning Line Density | Ultra Fine: 600 x 600 dpi |
| | Super Fine: 16 dot/mm x 15.4 lines/mm, 400 x 400 dpi |
| | Fine: 8 dot/mm x 7.7 lines/mm, 200 x 200 dpi |
| | Normal: 8 dot mm x 3.85 lines, 100 x 100 dpi |
| Modem Speed | 2.4kbps-33.6kbps |
| Compression | MH/MR/JBIG |
| Scanning (Sending) Paper Size | Original Glass: Max. 11" x 17" |
| | ADF: 11″ x 39″ (Standard, Fine, Super Fine) |
| | 11" x 17" (Standard, Fine, Super Fine) |
| Recording Paper Size | 11″ x 17″ |
| Transmission Speed | Less than 2 sec. (V.34, JBIG) |
| Scan Speed | 1 sec. (Letter/Fine Mode) |
| Number of Abbr. Dial | 2,000 |
| Number of Program Dial | 400 |
| Number of Group Dial | 100 (Up to 500 destinations per group) |
| Sequential Multiple Station Transmission | Max. 600 |
| | 605 (500 Abbreviated Dials + 100 Manual Dials + 5 Manual Email Addresses) |
| Transmitting Functions | Mixed Original, F-Code Transmission, Frame Erase Transmission, Sharpness, Header/ Footer, Memory Transmission, Quick Memory |
| | Transmission, Timer Transmission, Incomplete Transmission Hold, Manual Transmission, Confidential Transmission, Password |
| | Transmission, Polling Transmission, Bulletin Function, Fax Forwarding Function, Overseas TX, V.34 OFF, ECM OFF |
| Receiving Functions | Duplex Print (RX), Manual Reception, Confidential Reception, Memory Reception, Polling Reception, TSI Routing (to any destination |
| | stored in the Address Book), Fax Forwarding (to any destination stored in the Address Book) |



| ACCESSORIES | |
|----------------------------------|---|
| MK-742 MOUNT KIT | |
| | |
| Туре | Internal Component |
| Function | Required for installation of one or two FK-515 Fax Kit(s) for three or four fax lines. (Only one MK-742 required.) |
| FS-536 OR FS-539 FLOOR FINISHER* | (50 SHEETS) *NOTE: INSTALLATION OF THE FS-536, FS-536SD, FS-539, OR FS-539SD REQUIRES THE RELAY UNIT THAT IS APPROPRIATE FOR THE ENGINE |
| | |
| Туре | Floor Finisher (FS-539 also includes a manual staple function) |
| Output Trays | Output Tray 1, Output Tray 2, Folding Output Tray (Top of RU unit) |
| Supported Paper Type | Output Tray 1 & Output Tray 2: |
| | Thin Paper (14 lb. to 15 lb.), Plain Paper (16 lb. bond to 24 lb. bond), Recycled |
| | Paper (16 lb. to 24 lb.), Thick Paper 1/1+/2/3 (24.25 lb. bond to 79.75 lb. bond), |
| | OHP Transparencies, Postcards*, Envelopes*, Label Sheets*, Letterhead*, Tabs*, |
| | Banner Paper* |
| | Staple Settings: Thin Paper (14 lb. to 15 lb.), Plain Paper (16 lb. bond to 23.94 lb. bond), Recycled Paper (16 lb. to 24 lb.), Thick Paper |
| | (24.25 lb. bond to 32 lb. bond), Thick Paper 1+ (32.25 lb. to 41.75 lb.), Thick Paper 2 (42 lb. to 55.5 lb.) |
| | * Fed into Output Tray 1 |
| Supported Paper Size | Output Tray 1: 12.25" x 18", 11" x 17" to 5.5" x 8.5"L/P |
| | Output Tray 2: Group/Sort: 12.25" x 18", 11" x 17", 5.5" to 8.5"L/P |
| | Offset Group/Offset Sort: 12.25" x 18", 11" x 17" to 5.5" to 8.5", SRA3 |
| | Width: 7.188" to 12.625"; Length 5.875" to 18" |
| | Staple: 11" x 17" to 7.25" x 10.5"L/P |
| | Width: 7.188" to 11.688"; Length 5.875" to 17" |
| | Folding Output Tray: |
| | 12.25" x 18", 11" x 17" to 5.5" x 8.5"L/P |
| | Width: 3.5" to 12.5"; Length 5.5" to 18" |
| | that the tenter of the feetige of the |

FS-536 OR FS-539 FLOOR FINISHER* (50 SHEETS) CON'T

| Stacking Capacity | Output Tray 1: Thin Paper (14 lb. to 15.5 lb.), Plain Paper (16 lb. to 24 lb.): |
|------------------------|---|
| 5 1 5 | 200 sheets. Thick Paper (24.25 to 79.75 lb.), OHP Transparencies, Postcards, |
| | Envelopes or Label Sheets, Letterheads, Tabs: 20 sheets |
| | Output Tray 2 – Group/Sort Mode: Plain Paper (16 lb. to 24 lb.): 3,000 sheets |
| | of 8.5" x 11" or smaller, or 1,500 sheets of 8.5" x 14" or larger; or 500 sheets |
| | of 5.5" x 8.5" or smaller. |
| | Thick Paper (24.25 to 79.75 lb.), OHP Transparencies, Postcards, Envelopes, |
| | Labels, Letterheads, Tabs: 20 sheets |
| | 2nd Tray – Offset Group/Offset Sort: |
| | 3,000 sheets (8.5" x 11" or smaller); 1,500 sheets (8.5" x 14" or larger); 500 sheets |
| | (5.5" x 8.5" or larger) |
| | Thin Paper (14 lb. to 15 lb.) |
| | Plain Paper (16 lb. to 24 lb.) |
| | Recycled Paper (16 lb. to 24 lb.) |
| | Thick Paper (24.25 lb. to 79.75 lb.), OHP Transparencies, Postcard, Envelope, |
| | Label sheets, Letterhead, Tabs: 20 sheets |
| | Staple |
| | Thin Paper (14 lb. to 15 lb.): 50 sheets |
| | Plain Paper (16 lb. to 24 lb.): 50 sheets |
| | Recycled Paper (16 lb. to 24 lb.): 50 sheets |
| | Thick Paper (24.25 lb. to 32 lb.): 30 sheets |
| | Thick Paper 1+ (32.25 lb. to 41.75 lb.): 30 sheets |
| | |
| | Thick Paper 2 (42 lb. to 55.5 lb.): 20 sheets 2–9 Sheets: 100 Sets |
| | |
| | 10-20 Sheets: 50 Sets |
| | 21-30 Sheets: 30 Sets |
| | 31–40 Sheets: 25 Sets |
| | 41–50 Sheets: 20 Sets |
| | Folding Output Tray: 100 sheets |
| | Thin Paper (14 lb. to 15.5 lb.) |
| | Plain Paper (16 lb. to 24 lb.) |
| | Recycled Paper (16 lb. to 24 lb.) |
| | Thick Paper (24.25 lb. to 79.75 lb.): 20 sheets |
| Staple Mode | Paper Sizes: 8.5" x 11" to 11" x 17"; Corner, 2 Position (Side, Top), Plus manual corner staple Media Weight: 14 to 55 lb. |
| Manual Staple Mode | Stapling capacity: up to 50 sheets (24 lb. paper) |
| Available Options | PK-524 Punch Kit (for FS-539/FS-539SD) or PK-520 Punch Kit (for FS-536/FS-536SD)2/3 hole punch |
| Power Requirements | Supplied from Main Unit |
| Max. Power Consumption | Less than 56 W |
| Dimensions (W x D x H) | 11.4" x 25.3" x 40.3" when tray is pulled out; 25.9" (W) when tray is not pulled out |
| Weight Approx. | 68 lb. |
| Consumables | oon. SK-602 Staples (5 000 Staples x 3) |

FS-536SD OR FS-539SD FLOOR FINISHER* COMBINATION OF FS-536 OR FS-539 (SEE SPECS LISTED ABOVE) AND SADDLE STITCH UNIT (SPECS LISTED BELOW)



| Number of bins | 1 Tray |
|--|--|
| Paper types | Thin Paper (14 lb. to 15 lb.), Plain Paper (15 to 24 lb.) |
| | Thick Paper 1/1+/2 (24.25 to 55.5 lb.)* |
| | *Can only be used as a cover page. |
| Paper sizes | 12.25" x 18"L, 11" x 17", 8.5" x 14" L, 8.5" x 11" |
| Number of Center Stapled or Half-Folded Sheets | Plain Paper (15 to 24 lb.) |
| | 1–3 Sheets: 20 Sets |
| | 4–10 Sheets: 10 Sets |
| | 11–20 Sheets: 5 Sets |
| Number of Tri-Folded Sheets | 1 Sheet: 30 Sets |
| (Letter Only) | 2-3 Sheets: 10 Sets |
| Staple mode | Booklet, 2-point staple |
| Maximum staple sheet | 20 sheets: (19 sheets/14 to 24 lb.) + (1 sheet/13 to 55.5 lb.) |
| Dimensions (W x D x H) | 8.3" x 21.9" x 21.6" |
| Weight | 117 lb. |
| Consumables | SK-602 (5,000 x 3 pkg/case) |
| Power requirements | Supplied from finisher |
| | * NOTE: The Saddle Stitcher is not available as a separate accessory. Please refer to engine specifications for additional |
| | |

RU-513 RELAY UNIT (REQUIRED FOR FS-536, FS-536SD, FS-539 OR FS-539SD)

| Туре | Installed into the Main Body | |
|------------------------|------------------------------|--|
| Power Requirements | Supplied by Main Engine | |
| Dimensions (W x D x H) | 18.0″ x 21.9″ x 6.0″ | |
| Weight | Approx. 9 lb. | |

PK-524 PUNCH KIT (FOR FS-539/FS-539SD)

| FS-539/FS-539SD | |
|---|---|
| 2 or 3 holes | |
| Thin Paper (14 lb. to 15 lb.), Plain Paper (16 lb. to 24 lb.) | |
| Thick Paper (24.25 lb. to 79.75 lb.) | |
| 2-Hole Punch Setting: 11" x 17" to 5.5" x 8.5", 8" x 13" | |
| 3-Hole Punch Setting: 11" x 17" to 8.5" x 11", 7.25" x 10.5" | |
| Supplied from Finisher FS-539 | |
| 2.4" x 19.4" x 5.6" | |
| Approx. 4 lb. | |
| | 2 or 3 holes Thin Paper (14 lb. to 15 lb.), Plain Paper (16 lb. to 24 lb.) Thick Paper (24.25 lb. to 79.75 lb.) 2-Hole Punch Setting: 11" x 17" to 5.5" x 8.5", 8" x 13" 3-Hole Punch Setting: 11" x 17" to 8.5" x 11", 7.25" x 10.5" Supplied from Finisher FS-539 2.4" x 19.4" x 5.6" |

FS-533 FINISHER



| Туре | Inner Staple Finisher |
|------------------------|---|
| Output Trays | Output Tray 1 |
| Supported Paper Types | Group/Sort: Thin Paper (14 lb. to 15 lb.), Plain Paper (16 lb. bond to 24 lb. bond), |
| | Recycled Paper (16 lb. to 24 lb.), Thick Paper (24.25 lb. bond to 79.75 lb. bond), OHP |
| | Transparencies, Postcards, Envelopes, Label Sheets, Letterhead, Tabs, Banner Paper. |
| | Offset Group, Offset Sort: Thin Paper (14 lb. to 15 lb.), Plain Paper (16 lb. bond to 24 lb. bond), |
| | Recycled Paper (16 lb. to 24 lb.), Thick Paper (24.25 lb. bond to 79.75 lb. bond) |
| | Staple Settings: Thin Paper (14 lb. to 15 lb.), Plain Paper (16 lb. bond to 23.94 lb. bond), |
| | Recycled Paper (16 lb. to 24 lb.), Thick Paper (24.25 lb. bond to 55.25 lb. bond) |
| Mode | Group, Sort, Offset Group, Offset Sort, Staple |
| Supported Paper Size | Group/Sort: 12.25" x 18"L, 11" x 17"L to 5.5" x 8.5"L/P, 4" x 6"L, SRA3L |
| | Width: 3.56" to 12.625"; Length: 5.5" to 47.25" |
| | Offset Group/Offset Sort: 12.25" x 18"L, 11" x 17"L, 8.5" x 11"L/P, 7.25" x 10.5"P |
| | Width: 8.25" to 11.69"; Length: 7.17" x 17" |
| | Staple: 11" x 17"L, 8.5" x 14"L, 8.5" x 11"L/P, 7.25" x 10.5"P |
| | Width: 8.25" to 11.69"; Length: 7.17" x 17" |
| Stacking Capacity | Group, Sort, Offset Group, Offset Sort: Thin Paper (14 lb. to 15 lb.), Plain Paper |
| | (16 lb. bond to 24 lb. bond), Recycled Paper (16 lb. to 24 lb.): |
| | 500 sheets of 8.5" x 11" or smaller; or 250 sheets of 8.5" x 14" or larger |
| | Thick Paper (24.25 lb. bond to 79.75 lb. bond), OHP Transparencies, Postcards, |
| | Envelopes, Label Sheets, Letterhead, Tabs, Banner Paper: 10 sheets |
| | Staple: Thin Paper (14 lb. to 15 lb.), Plain Paper (16 lb. bond to 24 lb. bond), |
| | Recycled Paper (16 lb. to 24 lb.): 50 sheets of 8.5" x 11" or smaller; or 30 sheets of 8.5" x 14" or larger |
| | Thick Paper (24.25 lb. bond to 55.5 lb. bond): 2 sheets |
| Staple Mode | Corner Front / Back 2-point |
| Available Options | PK-519 Punch Kit (2-/3-hole Punch) |
| Power Requirements | Supplied from Main Unit |
| Max. Power Consumption | Less than 40W |
| Dimensions (W x D x H) | 18.6" x 23" x 7.7" |
| Weight Approx. | 27 lb. |
| Consumables | SK-602 Staples (5,000 Staples x 3) |
| | |

PK-519 PUNCH KIT

| Applicable | Finisher FS-533 | |
|------------------------|--|--|
| Number of holes | 2 or 3 holes | |
| Supported Paper Weight | Thin Paper (14 lb. to 15.5 lb.), Plain Paper (16 lb. to 24 lb.), | |
| | Thick paper (24.25 lb. bond to 79.75 lb. bond) | |
| Supported Paper Size | 2-hole Punch Setting: 11" x 17", 8.5" x 14", 8.5" x 11" | |
| | 3-hole Punch Setting: 11" x 17", 8.5" x 11" | |
| Power requirements | Supplied from Finisher FS-533 | |
| Dimensions (W x D x H) | 4.33" x 19.03" x 8.0" | |
| Weight Approx. | Approx. 7 lb. | |

JS-506 JOB SEPARATOR TRAY



| Output Tray | Output Tray 1, Output Tray 2 |
|------------------------|---|
| Mode | Group, Sort, Offset Group*, Offset Sort* |
| | * Fed into Output Tray2 |
| Supported Paper Types | Group/Sort: Thin Paper (14 lb. to 15.5 lb.), Plain Paper (16 lb. bond to 24 lb. bond), Recycled Paper (16 lb. to 24 lb.), |
| | Thick Paper (24.25 lb. bond to 79.75 lb. bond), OHP Transparencies, Postcards*, Envelopes, Label Sheets, Letterhead, |
| | Tabs*, Banner Paper*. |
| | Offset Group, Offset Sort: Thin Paper (14 lb. to 15.5 lb.), Plain Paper (16 lb. bond to 24 lb. bond), Recycled Paper (16 lb. to 24 lb.), |
| | Thick Paper (24.25 lb. bond to 79.75 lb. bond) |
| | * Fed into Output Tray 2 |
| Supported Paper Size | Output Tray 1: 12.25" x 18"L, 11" x 17"L to 5.5" x 8.5"L/P, SRA3L |
| | Width: 3.56" to 12.625"; Length: 5.5" to 18" |
| | Output Tray 2: Group/Sort: 12.25" x 18"L, 11" x 17"L to 5.5" x 8.5"L/P, |
| | 4" x 6"L, SRA3L |
| | Width: 3.56" to 12.625"; Length: 5.5" to 47.25" |
| | Offset Group/Offset Sort: 11" x 17"L, to 7.25" x 10.5"L/P |
| | Width: 7.17" to 12.25"; Length: 5.8" to 18" |
| Stacking Capacity | Output Tray 1: Thin Paper (14 lb. to 15.5 lb.), Plain Paper (16 lb. bond to 24 lb. bond), Recycled Paper (16 lb. to 24 lb.): 100 sheets |
| | Output Tray 2: Group/Sort: Thin Paper (14 lb. to 15.5 lb.), Plain Paper (16 lb. bond to 24 lb. bond), Recycled Paper (16 lb. to 24 lb.): |
| | 150 sheets; Thick Paper (24.25 lb. bond to 79.75 lb. bond), Transparency, Postcard, Label sheets: 20 Sheets; Envelope: 10 Sheets; |
| | Banner Paper: 1 Sheet |
| | Offset Group/Offset Sort: Thin Paper (14 lb. to 15.5 lb.), Plain Paper (16 lb. bond to 24 lb. bond), Recycled Paper (16 lb. to 24 lb.): 150 |
| | sheets; Thick Paper (24.25 lb. bond to 79.75 lb. bond): Not specified |
| Power Requirements | Supplied from Main Unit |
| Max. Power Consumption | Less than 24W |
| Dimensions (W x D x H) | 19.4" x 18.5" x 8.9" |
| Weight Approx. | 3.0 lb. |

OT-513 OUTPUT TRAY (STANDARD)

| Number of Bins | Exit Tray (1) |
|----------------|---|
| Paper Capacity | 250 Sheets |
| | NOTE: OT-513 supports banner printing when installed on C360i/C300i/C250i |

PC-116 PAPER FEED CABINET



| Туре | 1 x 500 sheet universal drawer + storage |
|------------------------|--|
| Supported Paper Types | Thin Paper (14 lb. to 15.5 lb.), Plain Paper (16 lb. bond to 24 lb. bond), Recycled Paper (16 lb. to 24 lb.), Single Side Only Paper (16 lb. |
| | bond to 24 lb. bond), Special Paper (16 lb. bond to 24 lb. bond), Letterhead (16 lb. bond to 24 lb. bond), Colored Paper (16 lb. bond to 24 |
| | lb. bond), Thick Paper 1 (24.25 lb. bond to 32 lb. bond), Thick Paper 1+ (32.25 lb. bond to 41.75 lb. bond), Thick Paper 2 (42 lb. bond to |
| | 55.5 lb. bond), Thick Paper 3 (55.75 lb. bond to 68 lb. bond) |
| Supported Paper Size | 11" x 17" (L) to 8.5" x 11" (L/P), 5.5" x 8.5" (L), 8" x 13" (L)* |
| | * There are six Foolscap sizes: 220 x 330 mm, 8.5" x 13.5", 8.5" x 13", 8.25" x 13, 8.12" x 13.25" and 8" x 13". Only one of these sizes can |
| | be selected. For details, please consult with your authorized Konica Minolta Service representative. |
| Paper Capacity | Tray 3: Thin paper, Plain paper, Recycled paper, 1-sided Special paper, Special paper, Letterhead, Colored paper: 500 sheets, Thick 1, |
| | Thick 1+, Thick 2, Thick 3: 150 sheets |
| Power Requirements | Supplied from Main Unit |
| Max. Power Consumption | Less than 15W |
| Dimensions (W x D x H) | 24.2" x 25.7" x 11.6" |
| Weight Approx. | 49 lb. |

PC-216 PAPER FEED CABINET



| Туре | 2 x 500 sheet universal drawers |
|------------------------|--|
| Supported Paper Types | Thin Paper (14 lb. to 15.5 lb.), Plain Paper (16 lb. bond to 24 lb. bond), Recycled Paper (16 lb. to 24 lb.), Single Side Only Paper (16 lb. |
| | bond to 24 lb. bond), Special Paper (16 lb. bond to 24 lb. bond), Letterhead (16 lb. bond to 24 lb. bond), Colored Paper (16 lb. bond to 24 |
| | lb. bond), Thick Paper 1 (24.25 lb. bond to 32 lb. bond), Thick Paper 1+ (32.25 lb. bond to 41.75 lb. bond), Thick Paper 2 (42 lb. bond to |
| | 55.5 lb. bond), Thick Paper 3 (55.75 lb. bond to 68 lb. bond) |
| Supported Paper Size | 11" x 17" (L) to 8.5" x 11" (L/P), 5.5" x 8.5" (L), 8" x 13" (L)* |
| | * There are six Foolscap sizes: 220 x 330 mm (L), 8.5" x 13.5", 8.5" x 13" (L), 8.25" x 13 (L), 8.12" x 13.25" (L) |
| | and 8" x 13" (L). Any one of these sizes can be selected. For details, please consult with your authorized Konica Minolta Service |
| | representative. |
| Paper Capacity | Tray 3: Thin paper, Plain paper, Recycled paper, 1-sided Special paper, Special paper, Letterhead, Colored paper: 500 sheets, Thick 1, |
| | Thick 1+, Thick 2, Thick 3: 150 sheets |
| | Tray 4: Thin paper, Plain paper, Recycled paper, 1-sided Special paper, Special paper, Letterhead, Colored paper: 500 sheets, Thick 1, |
| | Thick 1+, Thick 2, Thick 3: 150 sheets |
| Power Requirements | Supplied from Main Unit |
| Max. Power Consumption | Less than 15W |
| Dimensions (W x D x H) | 24.2" x 25.7" x 11.6" |
| Weight Approx. | 53 lb. |

PC-416 PAPER FEED CABINET

| Туре | Large Capacity Cassette |
|------------------------|--|
| Supported Paper Types | Thin Paper (14 lb. to 15.5 lb.), Plain Paper (16 lb. bond to 24 lb. bond), Recycled Paper (16 lb. to 24 lb.), Single Side Only Paper (16 lb. |
| | bond to 24 lb. bond), Special Paper (16 lb. bond to 24 lb. bond), Letterhead (16 lb. bond to 24 lb. bond), Colored Paper (16 lb. bond to 24 |
| | lb. bond), Thick Paper 1 (24.25 lb. bond to 32 lb. bond), Thick Paper 1+ (32.25 lb. bond to 41.75 lb. bond), Thick Paper 2 (42 lb. bond to |
| | 55.5 lb. bond), Thick Paper 3 (55.75 lb. bond to 68 lb. bond) |
| Supported Paper Size | 8.5" x 11"P |
| Paper Capacity | Thin paper, Plain paper, Recycled paper, 1-sided Special paper, Special paper, Letterhead, Colored paper: 2,500 sheets; Thick 1, Thick |
| | 1+, Thick 2, Thick 3: 1,000 sheets |
| Power Requirements | Supplied from Main Unit |
| Max. Power Consumption | Less than 45W |
| Dimensions (W x D x H) | 24.2" x 25.7" x 11.6" |
| Weight Approx. | 51 lb. |

PC-417 PAPER FEED CABINET



| Туре | Large Capacity Cassette |
|------------------------|--|
| Supported Paper Types | Thin Paper (14 lb. to 15.5 lb.), Plain Paper (16 lb. bond to 24 lb. bond), Recycled Paper (16 lb. to 24 lb.), Single Side Only Paper (16 lb. |
| | bond to 24 lb. bond), Special Paper (16 lb. bond to 24 lb. bond), Letterhead (16 lb. bond to 24 lb. bond), Colored Paper (16 lb. bond to 24 |
| | lb. bond), Thick Paper 1 (24.25 lb. bond to 32 lb. bond), Thick Paper 1+ (32.25 lb. bond to 41.75 lb. bond), Thick Paper 2 (42 lb. bond to |
| | 55.5 lb. bond), Thick Paper 3 (55.75 lb. bond to 68 lb. bond) |
| Supported Paper Size | 8.5" x 11"P, 5.5" x 8.5" |
| Paper Capacity | Thin paper, Plain paper, Recycled paper, Special paper, Letterhead, Colored paper: 2,500 sheets; Thick 1, Thick 1+, Thick 2, Thick 3: |
| | 1,000 sheets |
| Power Requirements | Supplied from Main Unit |
| Max. Power Consumption | Approx. 26W |
| Dimensions (W x D x H) | 24.2" x 27.1" x 12.0" |
| Weight Approx. | Approx. 95 lb. |

17

DK-516 COPY DESK

| Туре | Storage drawer only |
|------------------------|---|
| Function | Stores printing materials such as paper or toner. Required when additional paper drawers are not installed, to bring the device to operational height |
| Dimensions (W x D x H) | 24.2" x 25.7" x 11.6" |
| · · · | |
| Weight Approx. | Approx. 46 lb. |



ACCESSORIES

LU-302 LARGE CAPACITY UNIT

| Туре | Large capacity cassette |
|------------------------|--|
| Supported Paper Type | Thin Paper (14 lb. to 15.688 lb.) |
| | Plain Paper (16 lb. bond to 24 lb. bond) |
| | Thick Paper 1 (24.25 lb. bond to 32 lb. bond) |
| | Thick Paper 1+ (32.25 lb. bond to 41.75 lb. bond) |
| | Thick Paper 2 (42 lb. bond to 55.5 lb. bond) |
| | Thick Paper 3 (55.75 lb. bond to 68 lb. bond) |
| Supported Paper | 8.5" x 11", A4 |
| Paper Capacity | Plain Paper: 3,000 sheets |
| | Thick Paper 1: 2,500 sheets (24.25 lb. bond to 32 lb. bond) |
| | Thick Paper 1+: 1,750 sheets (32.25 lb. bond to 41.75 lb. bond) |
| | Thick Paper 2: 1,550 sheets (42 lb. bond to 55.5 lb. bond) |
| | Thick Paper 3: 1,300 sheets (55.75 lb. bond to 68 lb. bond) |
| Power Requirements | Supplied from main unit |
| Max. Power Consumption | 22 W or less |
| Dimensions (W x D x H) | 14.1" x 21.9" x 15.9" |
| Weight Approx. | Approx. 40 lb. |
| KP-102 10-KEY PAD | |
| | |
| Туре | 10-Key Pad |
| Function | Provides hard keys for entering numerical values and supports Voice Guidance function available with optional LK-104 v3 i-Option |
| | |

Provides hard keys for entering numerical values and supports Voice Guidance function available with optional LK-104 v3 i-Option License Kit. Meets Section 508 Accessibility requirements.

EXTERNAL KEYBOARD

| 000000 |
|--------|

| Туре | QWERTY Keyboard |
|----------|---|
| Function | Computer-type keyboard for alphanumeric data entry. Requires KH-102 Keyboard Holder and EK-608 or EK-609 USB Interface Kit. |

20

AU-102 BIOMETRIC AUTHENTICATION UNIT

| Biometric Sensor System | Transmission-type optical system |
|--|--|
| Verification Time | Approx. 1 sec. or less |
| Interface | USB 2.0 |
| Dimensions (W x D x H) | Approx. 2.32" x 3.25" x 2.94" |
| Weight | Approx. 3 oz. (excluding USB cable) |
| Max. Power Consumption | DC 5 V, 500 mA |
| System Conditions | Ambient temperature: 41° to 95° (F) (during operation) |
| | Humidity: 20% to 80% (No dew condensation) |
| System Conditions (during non-operation) | Ambient temperature: 32º to 122º (F) |
| | Humidity: 20% to 80% (No dew condensation) |
| | NOTE: WT-506 is required for AU-102 Biometric Authentication Unit. |
| | |

| AU-204H MAGNETIC STRIPE CARD READER | |
|-------------------------------------|--|
| | |
| Dimensions (W x D x H) | 1.3" x 1.2" x 3.9" |
| Weight | 4.5 oz. |
| Power Supply | Supplied from USB Port |
| System Conditions (operating mode) | Ambient Temperature: 40° to 158° F |
| | Humidity: 10% to 90% |
| Transmit Frequency | 3-60 i.p.s. |
| Certifications | ISO 7810 and ISO 7811/AAMVA |
| Card Type Compatibility | All magnetic stripe cards |
| | NOTE: WT-506 required for AU-204H Magnetic Stripe Card Reader. |

AU-205H IC CARD READER

| Dimensions (W x D x H) | 2.8" x 3.7" x 0.6" | |
|-------------------------------|---|--|
| Weight | 0.3 lb. | |
| Power Supply | Supplied from USB Port | |
| System Conditions | Ambient Temperature: 31° to 150° F | |
| | (operating mode) | |
| | Humidity: 5% to 95% | |
| Card/Protocols | HID PROX, HID Indala® Prox, EM Prox | |
| | Low Frequency (125 kHz) | |
| Card/Protocols High Frequency | CCID: MIFARE Classic™ 1K/4K, Ultra Light, Ultra Light C, Plus, MIFARE DESFire™ 0.6, | |
| | MIFARE DESFire™ EV1, IC Card, iClass SE/SR [®] , MIFARE SE™, DESFire EV1 SE, T=CL, | |
| (13.5 MHz) | ISO 14443 A with up to 848 kbps transmission rate (depending on card*), ISO 15693 | |
| (13.3 WHZ) | with up to 26 kbps transmission rate (depending on card) | |
| | NOTE: WT-506 or MK-735 Mount Kit (internal mount) required. | |
| | *424 kbps default rate, 848 kbps configurable through web interface. | |

AU-211P CAC/PIV SOLUTION WITH CERTIFICATE

| Dimensions (W x D x H) | 2.8" x 2.8" x 0.4" |
|------------------------|---|
| Weight | 0.13 lbs. |
| Power Supply | Supplied from USB Port |
| System Conditions | 0° to 122° F (operating mode) |
| Interface | Full Speed USB (12 Mbps) |
| Connector Shape | USB A Type Connector |
| Compatible Card | PKI-C-Card (PIV, CAC) |
| | NOTE: WT-506 required. Please contact your local Government Account Manager for additional information. |

| WT-506 WORKING TABLE | |
|--------------------------------|--|
| | |
| Туре | External Table |
| Function | Holds AU-102 Biometric Authentication Unit, AU-201H HID Proximity Card Reader, AU-202H HID iClass Reader, AU-204H Magnetic Stripe Card Reader, AU-205H IC Card Reader or AU-211P CAC/PIV Solution; Can be used as a place holder for originals |
| | and/or output. |
| Dimensions (W x D x H) | 18.3" x 16.3" x 1.5" |
| EK-608 USB HOST/LOCAL INTERFAC | E |
| | |
| Туре | USB Interace and USB Cable |
| Function | Required to connect i-Option LK-104v3 Voice Guidance License Kit. Recommended for connection of External Keyboard. EK-609 may be substituted if Bluetooth connectivity is also desired. |
| EK-609 USB HOST/LOCAL INTERFAC | E WITH BLUETOOTH |
| | |
| | |
| Туре | USB Interface and USB Cable |
| Type Function | |
| Function | USB Interface and USB Cable Supports Bluetooth connectivity. Required to connect i-Option LK-104v3 Voice Guidance License Kit. Recommended for connection |
| | USB Interface and USB Cable Supports Bluetooth connectivity. Required to connect i-Option LK-104v3 Voice Guidance License Kit. Recommended for connection |
| Function | USB Interface and USB Cable Supports Bluetooth connectivity. Required to connect i-Option LK-104v3 Voice Guidance License Kit. Recommended for connection |
| Function | USB Interface and USB Cable Supports Bluetooth connectivity. Required to connect i-Option LK-104v3 Voice Guidance License Kit. Recommended for connection |

UK-221 WLAN ADAPTER

| Туре | Internal Component |
|------|---|
| | Provides wireless connection for printing, scanning and authentication. Can be configured to serve as access point. |

| LK-104 V3 i-OPTION LICENSE KIT | |
|--|---|
| Туре | License Key |
| Function | Voice Guidance |
| LK-106 i-OPTION LICENSE KIT | |
| Туре | License Key |
| Function | Supports Bar Code Font Printing |
| LK-107 i-OPTION LICENSE KIT | |
| Туре | License Key |
| Function | Supports Unicode Font Printing |
| LK-108 i-OPTION LICENSE KIT | |
| Туре | License Key |
| Function | Supports OCR Font Printing |
| LK-110 V2 i-OPTION LICENSE KIT Type | License Key |
| Function | OOXML file conversion and Searchable PDF |
| LK-111 i-OPTION LICENSE KIT | |
| Туре | License Key |
| Function | Provides ThinPrint client support |
| LK-116 i-OPTION LICENSE KIT | |
| Туре | License Key |
| Function | Provides BitDefender® antivirus real time scanning of incoming and outgoing data. |
| LK-117 (TBD) i-OPTION LICENSE KIT | |
| Туре | License Key |
| Function | IP Fax (T.38 fax) |
| | |

| SC-509 COPY GUARD KIT | |
|-----------------------|---|
| Туре | Embedded Type |
| Function | Prevents printing of Copy Protected documents |
| | Please note that two SC-509 Copy Guard Kits are required to apply the Copy Guard/password protection to each sizeof the originals |
| | when both sides are scanned in one pass. |





MIXED ORIGINAL SUPPORT

MAXIMUM DOCUMENT WIDTH¹

| Document size ² | 11" x 17" | 8.5" x 11" | 8.5" x 14" | 8.5" x 11" | 5.5" x 8.5" | 5.5" x 8.5" |
|--|-----------------------------------|------------|------------|------------|-------------|-------------|
| | landscape | portrait | landscape | landscape | portrait | landscape |
| 11" x 17" (L) | • | • | Х | Х | Х | Х |
| 8.5" x 11" (P) | • | • | Х | Х | Х | Х |
| 8.5" x 14" (L) | • | • | • | • | • | Х |
| 8.5" x 11" (L) | • | • | • | • | • | х |
| 5.5" x 8.5" (P) | Х | Х | • | • | • | х |
| 5.5" x 8.5" (L) | Х | Х | Х | Х | Х | • |
| ¹ Indicates the width of the wi | dest document size of the mixed o | riginals | | | | |

² Indicates the document sizes that can be mixed together based on the maximum document width.

Possible x Not Possible

STANDARD PAPER TRAY SUPPORT

| MAIN UNIT - bizhub C360I/C300I/C250I (PAPER TRAY 1 AI | √D 2) |
|---|-------|
|---|-------|

| Component | Capacity | Size | Weight | |
|-----------|------------|-----------|-------------------------------|--|
| Tray 1 | 500 sheets | 11" x 17" | 14 lb. bond to 68 lb. bond | |
| Tray 2 | 500 sheets | 12" x 18" | 14 lb. bond to 68 lb. bond | |
| Bypass | 150 sheets | 12" x 18" | 16 lb. bond to 79.75 lb. bond | |

PRINT CONTROLLER (STANDARD)

| Туре | Internal Type |
|------------------|---|
| CPU | 1.6 GHz Quad Core Processor (shared with copier) |
| Memory | 8 GB (shared with copier) |
| | 256 GB Solid State Drive (shared with copier) |
| Print Speed | C360i: 36 ppm Letter/portrait |
| | C300i: 30 ppm Letter/portrait |
| | C250i: 25 ppm Letter/portrait |
| Print Resolution | 600 x 600 dpi (1800 equivalent x 600 dpi),1200 x 1200 dpi |
| PDL | PCL 5e/c emulation, PCL6 (XL version 3.0), PS 3 (Version 3016) Emulation, XPS |
| Protocol | TCP/IP (IPv4/IPv6), BOOTP, ARP, ICMP, DHCP, DHCPv6, AutoIP, SLP, SNMP, FTP, LPR/ LPD, RAW Socket, SMB over TCIP/IP, IPP, HTTP, POP, SMTP, LDAP, |
| | NTP, SSL, IPX, AppleTalk, Bonjour, NetBEUI, WebDAV, DPWS, S/MIME, IPsec, DNS, Dynamic DNS, LLMNR, LLTD, SSDP, SOAP |
| Font | PCL Resident Fonts: 80 Roman fonts |
| | PS3 Emulation Resident Fonts: 137 Roman Type 1 fonts |
| Interface | Standard Ethernet (10Base-T/100Base-TX/1000Base T); Hi-Speed USB 2.0, USB 1.1, USB Host |
| | |

NETWORK FUNCTIONS

| Sending the Scanned Data in an | Scanned data can be sent to a specified Email address. The destination is specified from the touch panel of this machine and the scanned data is sent as an |
|--------------------------------|---|
| Email Message | Email attachment. |
| Sending Scanned Data as Files | The FTP server address, login password, and other information are entered from the touch panel of this machine. The data files uploaded to the FTP server |
| (FTP) | can be downloaded from a computer on the network. |
| Sending Scanned Data to a | Scanned data can be sent to a shared folder on a specified computer. The name of the destination computer, login password, and other information are |
| Computer on the Network (SMB) | entered from the touch panel of this machine. |
| Saving Scanned Data in Boxes | Scanned data is uploaded to a specified web server. The host name, file path, user name, and password are entered on the touch panel of the machine. The |
| | data files uploaded to the server can be downloaded from a computer on the network. |
| Using the Machine as a Scanner | This machine can be used as a scanner. The scanner can be controlled from a PC connected to the network, and the scanned image can be loaded into an |
| | application on the PC to be processed. |
| Web Service (Standard) | This machine can be used to access the Internet. |
| | |

PRINT DRIVERS

| PCL 6 Drivers | Konica Minolta PCL Driver | Windows 7/8.1/10 |
|------------------------|------------------------------------|---|
| | | Windows 7/8.1/10 64-bit |
| | | Windows Server 2008 |
| | | Windows Server 2008/2008 R2/Server 2012/Server 2012 R2/ Server 2016 64-bit |
| PostScript 3 Emulation | Konica Minolta PostScript 3 Driver | Windows 7/8.1/10 |
| | | Windows 7/8.1/10 64-bit |
| | | Windows Server 2008 |
| | | Windows Server 2008/2008 R2/Server 2012/Server 2012 R2/ Server 2016 64-bit |
| | | Macintosh OSX |
| | | PPD file for Red Hat Enterprise Linux (CUPS ver. 1.1.22) 10.9/10.10/10.11/10.12/10.13 |
| | | PPD+PDE printer driver |
| (PS Driver Emulation | Konica Minolta XPS Driver | Windows 7/8.1/10 |
| | | Windows 7/8.1/10 64-bit |
| | | Windows Server 2008 |
| | | Windows Server 2008/2008 R2/Server 2012/Server 2012 R2/ Server 2016 64-bit |
| ax Driver | Konica Minolta | Windows 7/8.1/10 |
| | | Windows 7/8.1/10 64-bit |
| | | Windows Server 2008 |
| | | Windows Server 2008/2008 R2/Server 2012/Server 2012 R2/ Server 2016 64-bit |

SCANNING FUNCTION

| Туре | Full-Color Scanner |
|---------------------|---|
| Scanning Size | 11″ x 17″ to 5.5″ x 8.5″ |
| Scanning Resolution | Push Scanning: 600/400/300/200 dpi |
| | Pull Scanning: 600/400/300/200/100 dpi |
| Scanning Speed | Duplex: up to 200 opm (200 dpi), up to 110 opm (600dpi) |
| | Simplex: up to 100 opm (200 dpi), up to 55 opm (600 dpi) |
| Main Function | Scan-to-Email, Scan-to-User Box (HDD), Scan-to-FTP, Scan-to-USB, Scan-to-SMB |
| | (Desktop Folder), Scan-to-Me, Scan-to-Home, Scan-to-Scan Server, Network Twain |
| | (via Ethernet TCP/IP), Scan-to-WebDAV, WS-Scan |
| Interface | 10Base-T/100Base-TX/1000Base-T |
| Protocol | TCP/IP (FTP, SMB, SMTP) |
| Supported OS | Windows 7/8.1/10, Windows 7/8.1/10 64-bit |
| Output Format | Single TIFF, Multi TIFF, JPEG, PDF, Compact PDF, XPS, Compact XPS TIFF (MH, MMR), |
| | PDF (MH, MMR, JPEG), JPEG, Outline PDF, PPTX, Searchable PDF, PDF/A, |
| | Linearized PDF |
| Driver | Real Time TWAIN Driver, HDD TWAIN Driver |
| Address Setting | LDAP, Import/Export address from PageScope Web Connection |
| Authentication | SMTP Authentication, Network User Authentication (Active Directory, Novell, NDS, |
| | NTLM ver. 1, NTLM ver. 2, LDAP) |
| | † Text and image scanning speeds vary depending on the type of document. |

SOFTWARE TOOLS

| Network & Device Management | Data Administrator Driver Packaging Utility | | | | | |
|-----------------------------|--|--|--|--|--|--|
| | | | | | | |
| | Log Management Utility | | | | | |
| | Net Care Device Manager (Standard) | | | | | |
| User Tools | Direct Print | | | | | |
| | Box Operator | | | | | |
| | Print Status Notifier | | | | | |
| | Copy Protection Utility | | | | | |
| | Print Utility for Unix | | | | | |
| | Web Connection | | | | | |
| Management Tools | bizhub vCare | | | | | |

SECURITY

| Because information assets are | 1) Prevent Leaks of proprietary, confidential or personal information |
|--------------------------------------|--|
| critical, a company needs to | 2) Prevent unauthorized use of equipment |
| effectively protect against the many | y 3) Effective data encryption |
| security risks it faces. | 4) Protect data from being altered, duplicated or deleted |
| | 5) Prevent unauthorized access to data via the Internet |
| | 6) Protect against cyber attacks |
| | 7) Manage log history |
| Protective Functions | Job Erase — Deletes Graphic Data (after each job) |
| | Lock Job (when printing confidential documents) |
| | Protect data by requiring department name and 8-digit password |
| | Account Track |
| | Prevent Unauthorized Use |
| | Operation Log with 2,000-event memory |
| | SSD Encryption |
| | PDF Scan Encryption |
| | Protective Functions |
| | Copy Protection |
| | Network Authentication |
| | Single Sign-on Authentication |
| | SMTP Authentication for Email |
| | SSL/TSL Compatibility for PS Web Connection, PS Data Administrator and LDAP Server |
| | • Scan Data Encryption (TCP/socket SSL Compatibility) |
| | LDAP Authentication |
| | Box Operator Data Encryption |
| | Verification of Box Data Receipt |
| | • IP Address Filtering |
| | • IP v6 |
| | Encrypted Network Password Printing |
| | Scan-to-USB Memory with User Authentication |
| | Print-from-USB Memory with User Authentication |
| | • S/MIME/Encryption |
| | • FIPS 140-2 Compliance |
| | IEEE 2600.1 Security Ready |
| | • ISO 1540 EAL |
| Optional Protective Functions | • SC-509 Copy Guard Kit |
| | K-116 BitDefender Antivirus |
| | AU-102 Biometric Authentication Unit |
| | AU-204H Magnetic Stripe Card Reader |
| | AU-205H IC Card Reader |
| | AU-211P CAC/PIV Solution with Certificate |
| | |

PAPER CONSIDERATIONS

PAPER SIZE CONVERSION CHART

| Paper | Letter | Letter R | Legal | Tabloid | Statement | Statement R |
|-------------|------------|------------|------------|-----------|-------------|-------------|
| Measurement | 8.5" x 11" | 11" x 8.5" | 8.5" x 14" | 11" x 17" | 5.5" x 8.5" | 8.5" x 5.5" |

PAPER WEIGHT CONVERSION CHART

| | | | | | | | | C | ALIPER |
|--------|------|--------|-------|-----|-------|-------|---------|--------|--------|
| gsm | Bond | Offset | Cover | Tag | Index | Point | Bristol | inches | mm |
| 60.20 | 16 | 40 | 22 | 37 | 33 | 3.2 | 27.4 | 0.0032 | 0.081 |
| 67.72 | 18 | 45 | 24 | 41 | 37 | 3.6 | 30.9 | 0.0036 | 0.092 |
| 75.20 | 20 | 50 | 28 | 46 | 42 | 3.8 | 34.3 | 0.0038 | 0.097 |
| 90.30 | 24 | 60 | 33 | 56 | 50 | 4.8 | 41.2 | 0.0048 | 0.120 |
| 105.35 | 28 | 70 | 39 | 64 | 58 | 5.8 | 48.1 | 0.0058 | 0.147 |
| 109.11 | 29 | 73 | 40 | 62 | 60 | 6.0 | 49.8 | 0.0060 | 0.152 |
| 116.63 | 31 | 81 | 45 | 73 | 66 | 6.1 | 53.2 | 0.0061 | 0.155 |
| 131.68 | 35 | 90 | 48 | 80 | 74 | 6.2 | 60.1 | 0.0062 | 0.157 |
| 135.45 | 36 | 90 | 50 | 82 | 75 | 6.8 | 61.8 | 0.0068 | 0.173 |
| 146.73 | 39 | 100 | 54 | 90 | 81 | 7.2 | 67.0 | 0.0072 | 0.183 |
| 150.50 | 40 | 100 | 56 | 93 | 83 | 7.3 | 68.7 | 0.0073 | 0.185 |
| 161.78 | 43 | 110 | 60 | 100 | 90 | 7.4 | 73.8 | 0.0074 | 0.188 |
| 165.55 | 44 | 110 | 61 | 02 | 92 | 7.6 | 75.5 | 0.0076 | 0.193 |
| 176.83 | 47 | 120 | 65 | 108 | 97 | 8.0 | 80.7 | 0.0078 | 0.198 |
| 199.41 | 53 | 135 | 74 | 122 | 110 | 9.0 | 91.0 | 0.0085 | 0.216 |
| 203.17 | 54 | 137 | 75 | 125 | 113 | 9.0 | 92.7 | 0.0090 | 0.229 |
| 218.22 | 58 | 146 | 80 | 134 | 120 | 9.5 | 99.6 | 0.0092 | 0.234 |
| 244.56 | 65 | 165 | 90 | 150 | 135 | 10.0 | 111.6 | 0.0095 | 0.241 |
| 252.08 | 67 | 170 | 93 | 156 | 140 | 10.5 | 115.1 | 0.0100 | 0.250 |
| 270.90 | 72 | 183 | 100 | 166 | 150 | 11.0 | 123.7 | 0.0110 | 0.289 |
| 285.95 | 76 | 192 | 105 | 175 | 158 | 13.0 | 130.5 | 0.0130 | 0.330 |
| 308.52 | 82 | 208 | 114 | 189 | 170 | 14.0 | 140.8 | 0.0140 | 0.356 |
| 312.00 | 87 | 220 | 120 | 200 | 180 | 15.0 | 142.4 | 0.0150 | 0.380 |
| 385.06 | 105 | 267 | 146 | 244 | 220 | 18.0 | 175.8 | 0.0175 | 0.445 |
| | | | | | | | | | |

PAPER TYPE SPECIFICATIONS

| Thin Paper | Paper weighing between 14 lb. to 15.5 lb. bond. It can be fed via any paper tray, except the bypass tray. |
|----------------------|---|
| Normal (Plain Paper) | Normal paper is used for copying in general and is called "PPC paper." Specify [Normal] for the tray to which the normal paper or the recycled paper is loaded for copying. |
| Plain Paper + | Plain Paper + is paper weighing between 28.25 lb. and 28 lb. |
| Recycled Paper | Recycled Paper is identified as recycled paper along with a designation as to the percentage of the paper that is actually made from recycled materials. Generally speaking, these devices will support recycled paper weighing between 16 lb. to 24 lb. bond. |
| Thick Paper 1 | Thick Paper 1 is paper weighing between 28.25 lb. to 32 lb. bond lt can be fed via any paper tray. |
| Thick Paper 1+ | Thick Paper 1+ is paper weighing between 32.25 to 41.75 lb. bond. It can be fed via any paper tray. |
| Thick Paper 2 | Thick Paper 2 is paper weighing between 42 to 55.5 lb. bond. It can be fed via any paper tray. |
| Thick Paper 3 | Thick Paper 3 is paper weighing between 55.75 to 68 lb. bond. It can be fed via any paper tray. |
| Thick Paper 4 | Thick Paper 4 is paper weighing between 68.25 to 79.75 lb. bond. It can be fed via the bypass tray. |
| Special Paper | A thin or other specialty type paper that falls within the paper weight specification and appears on the Recommended Paper Stock List. |
| ОНР | Specify [OHP] to a tray to which transparent films are loaded. It can be fed only via the bypass tray (20 sheets or less). Black and white printing supported only. |
| Envelopes | Specify (Envelope) for bypass tray. |
| Postcards | A Postcard is defined as a rectangular piece of thick paper or thin cardboard. This product series supports 4" x 6" size postcards. Postcards are fed only via the Bypass Tray. |
| Tab Dividers | A stiff sheet with divider tabs. Tab Divider sheets can only be fed (long edge only) via the Bypass Tray. |
| Banner Paper | An 11.75" x 47.25" paper that is fed via the Bypass Tray to create banners. |
| | |

PAPER TYPE SPECIFICATIONS CON'T

| Class. | Weight | Brand of Paper | Size |
|--------------------------------|------------------------------|--|------------|
| Plain Paper — Color | | | |
| Plain Paper | 20 lb. Bond (75 gr) | Domtar Recycled Copy(30% Post Consumer) | 8.5″ x 11″ |
| Plain Paper | 22 lb. Bond(80 gr) | Konica Minolta CF Paper | 8.5" X 11" |
| Plain Paper | 22 lb. Bond(80 gr) | Konica Minolta CF Paper | 11" X 17" |
| Plain Paper | 22 lb. Bond(80 gr) | Konica Minolta CF Paper | 12" X 18" |
| Plain Paper | 24 lb. Bond (89 gr) | SMART Carnival Stellar White | 8.5″ x 11″ |
| Plain Paper | 24 lb. Bond (89 gr) | SMART Carnival White | 8.5″ x 11″ |
| Plain Paper | 24 lb. Bond (90 gr) | SMART Synergy Bond 25% Cotton | 8.5" x 11" |
| Plain Paper | 24 lb. Bond (90 gr) | Domtar Microprint Laser | 8.5″ x 11″ |
| Plain Paper | 24 lb. Bond (90 gr) | Mohawk Color Copy 98 Bright White | 8.5" x 11" |
| Thick 1 | 28 lb. Bond(105 gr) | Konica Minolta CF Paper | 8.5" X 11" |
| Thick 1 | 28 lb. Bond(105 gr) | Konica Minolta CF Paper | 11" X 17" |
| Thick 1 | 28 lb. Bond (105 gr) | Konica Minolta CF Paper | 12" X 18" |
| Thick 1 | 28 lb. Bond (105 gr) | Domtar Microprint Color Copy | 8.5″ x 11″ |
| Thick 1 | 32 lb. Bond(120 gr) | Hammermill Color Copy | 8.5" X 11" |
| Thick 1 | 32 lb. Bond (120 gr) | Hammermill Color Copy Paper – Photo White | 8.5″ x 11″ |
| Thick 2 | 60 lb. Cover(163 gr) | Hammermill Color Copy | 8.5″ X 11″ |
| Thick 3 | 80 lb. Cover(216 gr) | Hammermill Color Copy | 8.5" X 11" |
| Thick 4 | 100 lb. Cover(271 gr) | Hammermill Color Copy | 8.5" X 11" |
| Plain Paper — B & W | | | |
| Plain Paper | 20 lb. Bond (75 gr) | Hammermill Tidal MP | 8.5" X 11" |
| Single-Sided Glossy | | | |
| Thick 3 | 10 pt Cover (219 gr) | SMART Kromekote Laser High Gloss Coated One Side 10 pt Cover | 8.5″ x 11″ |
| Thick 3 | 12 pt Cover (247 gr) | SMART Kromekote Laser High Gloss Coated One Side 12 pt Cover | 8.5" x 11" |
| Double-Sided Glossy | Thick 1 32 lb. Bond (120 gr) | Mohawk Color Copy Gloss Pure White | 8.5" x 11" |
| Thick 1 | 80 lb. Text (118 gr) | Sappi Opus Gloss | 8.5" x 11" |
| Thick 1 | 90 lb. Text (133 gr) | SMART Kromekote Laser High Gloss Coated Two Sides* | 8.5" x 11" |
| Thick 3 | 80 lb. Cover (216 gr) | Mohawk Color Copy Gloss Pure White | 8.5" x 11" |
| Thick 3 | 80 lb. Cover (216 gr) | Sappi Opus Gloss Cover | 8.5" x 11" |
| * Paper cannot be used in a hi | igh humidity environment. | | |

RECOMMENDED PAPER STOCKS

| Class. | Weight | Brand of Paper | Size |
|---|------------------------|---|----------------------------|
| Double-Sided Glossy continued | | | |
| Thick 3 | 80 lb. Cover (216 gr) | Domtar Microprint Coated Laser Gloss Cover | 8.5" x 11" |
| Thick 3 | 10 pt Cover (234 gr) | SMART Kromekote Laser High Gloss Coated Two Sides 10 pt Cover | 8.5" x 11" |
| Thick 3 | 90 lb. Cover (237 gr) | SMART Kromekote [®] Plus C2S Cover | 8.5" x 11" |
| Thick 4 | 100 lb. Cover (270 gr) | Mohawk Color Copy Gloss Pure White 100C | 8.5" x 11" |
| Cover Stock | | | |
| Thick 2 | 60 lb. Cover (163 gr) | Domtar MicroprintColor Copy Cover | 8.5" x 11" |
| Thick 2 | 65 lb. Cover (176 gr) | Domtar MicroprintColor Copy Cover | 8.5" x 11" |
| Thick 3 | 80 lb. Cover (216 gr) | Domtar Microprint Coated Laser Matte Cover | 8.5" x 11" |
| Thick 3 | 80 lb. Cover (216 gr) | Domtar Microprint Color Copy Cover | 8.5" x 11" |
| Thick 3 | 80 lb. Cover (216 gr) | SMART Carnival White Cover | 8.5" x 11" |
| Thick 3 | 140 lb. Index (255 gr) | Wausau Exact Index | 8.5" x 11" |
| Thick 3 | 80 lb. Cover (216 gr) | Mohawk Color Copy 98 Bright White | 8.5" x 11" |
| Thick 4 | 100 lb. Cover (270 gr) | Mohawk Color Copy 98 Bright White | 8.5" x 11" |
| Labels | | | |
| Avery Dennison 5889 Postcard | | | 8.5" x 11" |
| Avery Dennison 6870 (30 labels per sheet) | | | 8.5" x 11" |
| Avery Dennison 6873 (8 labels per sheet) | | | 8.5" x 11" |
| Avery Dennison 6876 (2 labels per sheet) | | | 8.5" x 11" |
| Avery 6878 4-UP labels for Color Laser | | | 8.5" x 11" |
| Envelopes | | | |
| Envelopes | 24 lb | Preservation Wove 5789 #6 3/4 | 3.85" x 6.5" (98 x 165 mm) |
| Tab Dividers | | | |
| Avery Dennison 20406 (long edge only) | | | 8.5" x 11" |
| Specialty Paper | | | |
| Thick 2 | _ | TECHNI-Print 9721PO* T-shirt Transfer Paper** | 8.5" x 11" |
| Transparency | | | |
| OHP Sheets | _ | 3M-PP2500 | 8.5" x 11" |
| Banner Paper | | | |
| Banner Mode/ Thick 1 | 100 lb. Text (180 gr) | Konica Minolta Banner Paper | 11.75" x 47.25" |
| | | | |

* Paper cannot be used in a high humidity environment.

*** T-Shirt Transfer Paper: The (C560)(C550)(C460) Series should not be used solely for T-shirt transfer applications. T-Shirt transfer paper should be used on a limited basis, not to exceed a 250-sheet per run maximum. If a misfeed should occur, clear it immediately (due to the odor) and then run 15-25 sheets of regular plain paper (20 lb) through the device to clean the fusing rollers. T-Shirt Transfer paper cannot be used in high humidity environments.



HOW TO BUILD A SYSTEM FOR THE BIZHUB C360I/C300I/C250I DIGITAL PRINTER/COPIER/SCANNER/FAX (FROM START TO FINISH)

STEP 1: BASE UNIT

C360i/C300i/C250i Digital Printer/ Copier/Scanner includes PS, PCL & XPS Controller, 8GB Standard Memory, Duplex Unit, 250GB SSD, Dual Scan Document Feeder (Optional), Web Browser, USB Interfaces for Scan-to-USB Thumb Drive/Print-from-USB Thumb Drive, USB Local Printing, Optional Authentication Device Connection, Service USB Firmware Updates, Developer Units, Black Drum Unit

STEP 2: DOCUMENT HANDLING

- UK-501 Multi-Feed Detection Kit (Standard)
- DF-714 Single Pass Dual Scan
 Document Feeder (Optional)
- DF-632 Reversing Automatic
 Document Feeder
- OC-511 Original Cover

STEP 3: PAPER SUPPLY/CABINET OPTIONS (SELECT ONE OF THE FOLLOWING)

- PC-417 Large Capacity Cassette (2,500 sheets-Letter of 5.35" x 8.5")
- PC-416 Large Capacity Cassette (2,500 sheets – Letter crosswise only)
- PC-216 2-way Paper Feed Cassette (Two 500- sheet Universal Cassettes)
- PC-116 Paper Feed Cassette (One 500- sheet Universal Cassette; Includes 1 storage drawer)
- DK-516 Copy Desk (Storage Drawer Only)
- LU-302 Large Capacity Unit (Not required) (3,000 sheets/letter only)

STEP 4: OUTPUT OPTIONS:

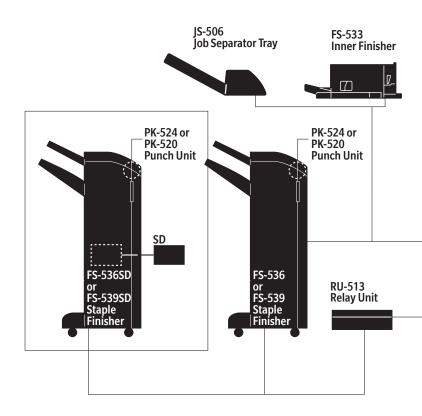
- JS-506 Job Separator Tray
- FS-536 or FS-539 Floor Finisher (50-sheet stapling)
 - PK-519 Punch Kit (for FS-536)
- FS-536 SD or FS-539 SD Staple Finisher (50 Sheets)
 - RU-513 Relay Unit (Required to install FS-536 SD or FS-539 SD)
 - O PK-524 Punch Kit
- FS-536 SD or FS-539 SD Staple Finisher
 (50 Sheets) + Saddle Stitcher Kit
 - RU-513 Relay Unit (Required to install FS-536 SD or FS-539 SD)
- PK-524 Punch Kit
 (for FS-539/FS-539SD) or
 PK-520 (for FS-536/FS-536SD)
- OT-513 Output Tray (Standard)

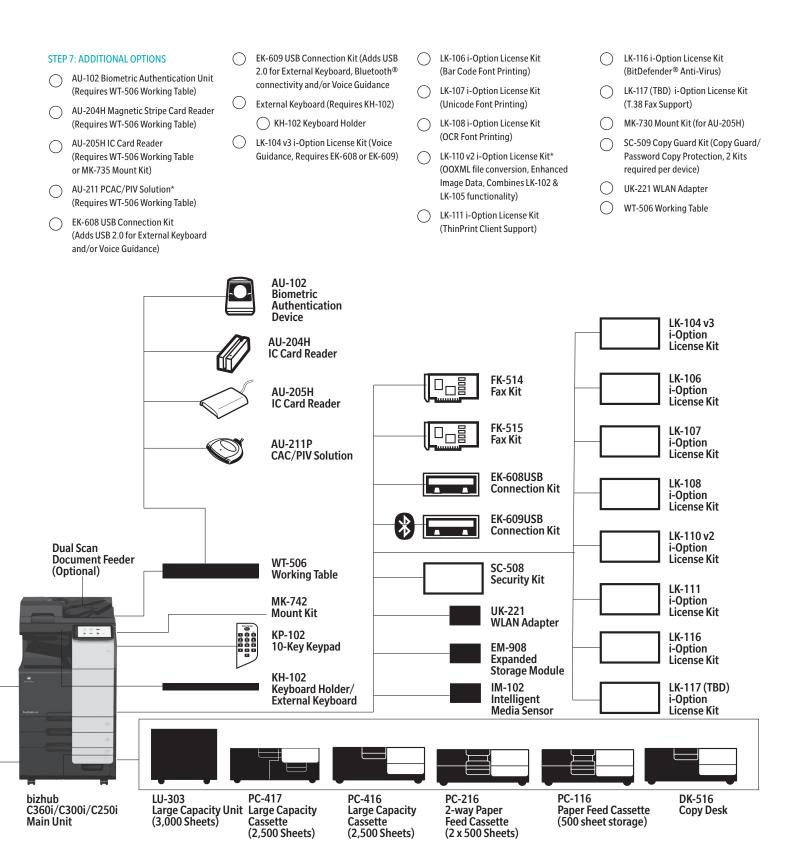
STEP 5: ANALOG FAX OPTIONS

- FK-514 Fax Kit (Lines 1 & 2)
- FK-515 Fax Kit (Lines 3 & 4)
 (Requires one MK-742 Mount Kit)
 - MK-742 Mount Kit (Required to add FK-515 Fax Kit(s) for Lines 3 & 4)
- O SP-501 Stamp Unit (Installed in Standard Document Feeder)
- Spare TX Marker Stamp 2

STEP 6: CONTROLLER OPTIONS

- Standard Emperon[™] Controller (PCL/PS/XPS)
- IC-420 Fiery Image Controller
 - VI-516 Interface Kit (Required for IC-420)
 - UK-115 Fiery Image Controller Mount Kit





*LK-102 v3 and/or LK105 v4 can not be installed if the LK-110 is installed since the LK-110 supports the same functions as the LK-102 v3 and LK-105 v4.

ACCESSORY OPTIONS FOR BIZHUB C3601/C3001/C2501 DIGITAL COLOR PRINTER/COPIER/SCANNER/FAX

| ACCESSORIES | ITEM NO. | DESCRIPTION | NOTES |
|---------------------------|----------------|--|---|
| BASE UNIT | | | |
| C360i/C300i/ | C360i: AA2J011 | C360i/C300i/C250i Printer/Copier/Scanner | C360i/C300i/C250i Printer/Copier/Scanner |
| C250i | C300i: AA2K011 | | Includes PS, PCL & XPS Controller, Standard Web Browser, 8 GB Standard Memory, |
| | C250i: AA2M011 | | Duplex Unit, 256 GB SSD, USB Interfaces for Scan-to-USB Thumb Drive/Print-from-USB |
| | | | Thumb Drive, USB Local Printing, Optional Authentication Device Connection, Service |
| | | | USB Firmware Updates, Developer Unit, and Black Drum Unit. |
| DOCUMENT HAND | DLING OPTIONS | | |
| OC-511 | A3PMWY1 | Original Cover | Required if DF-632 or DF-714 is not installed |
| DF-632 | AAYHWY1 | Reversing Automatic Document Feeder | 100-Sheet Reversing Automatic Document Feeder |
| DF-714 | AAMNWY1 | Single Pass Dual Scan Document Feeder | 100-Sheet Single Pass Dual Scan Document Feeder |
| PAPER SUPPLY/CA | ABINET OPTIONS | | |
| LU-302 | A87VW12 | Large Capacity Unit (3,000 sheets) | Large Capacity Cassette housing 8.5" x 11" paper |
| PC-417 | AAV5016 | Large Capacity Cassette (2,500 sheets) | 2,500 sheets; Letter-size (portrait) or 5.5" x 8.5" paper |
| PC-416 | AAV5013 | Large Capacity Cassette (2,500 sheets) | 2,500 sheets; Letter-Size (Portrait) Paper only |
| PC-216 | AAV5WY2 | 2-way Paper Feed Cabinet | Two 500-sheet Universal Paper Cassettes |
| PC-116 | AAV5WY1 | Paper Feed Cabinet | One 500-sheet Universal Paper Cassette and Storage Drawer |
| DK-516 | 135700 | Copy Desk | Storage Drawer only. |
| OUTPUT OPTIONS | | | |
| FS-533 | A2YUWY2 | Inner Finisher | 50-sheet Inner Staple Finisher required to support PK-519 Punch Kit. Supports banner |
| | | | printing. Requires MK-607 for installation on 550i or 450i. Not compatible with 650i. |
| FS-539 | AAR4WY3 | Floor Finisher | 50-sheet floor finisher required to support PK-524 Punch Kit. Supports banner |
| | | | printing. RU-513 required. Includes off-line staple function. |
| FS-539SD | AAR4WYE | Floor Finisher + Saddle Stitcher Unit | 50-sheet floor finisher equipped with Saddle Stitcher that provides center-stapled and |
| | | | folded booklets (up to 20-page booklet(s), half-fold and tri-fold (for letter-size paper |
| | | | only); Supports banner paper, Includes off-line staple function |
| JS-506 | A2YVWY2 | Job Separator Tray | Separates print, copy and fax jobs; can be installed if finisher is not attached; |
| | | | supports banner printing |
| PK-519 | A3EUW12 | 2/3-hole Punch Kit for FS-533 | 2/3-hole Punch Kit for FS-539 and FS-539SD. |
| PK-524 | AC28W11 | 2/3-hole Punch Kit for FS-539 | 2/3-hold Punch Kit for FS-539 and FS-539SD. |
| RU-513 | A87JWY2 | Relay Unit | Required for FS-539, FS-539SD, FS-540 and FS-540SD. |
| CONTROLLER OPT | | | |
| IC-420 | ACDEWY1 | Fiery Image Controller | Requires Fiery Controller Interface Kit VI-516 and UK-115 Upgrade Kit. |
| UK-115 | ACDFWY1 | Fiery Image Controller Mount Kit | Required to install IC-420 in C450i, C360i, C300i or C250i. |
| VI-516 | ACDHWY1 | Fiery Controller Interface | Interface Kit required for IC-420 Fiery Image Controller. |
| ES-3000 | 45202146 | Spectrophotometer | Provides color measurement for calibration of IC-420. |
| ANALOG FAX OPTI | ONS | | |
| FK-514 | A883012 | Fax Kit for LInes 1 & 2 | Supports single line fax capabilities; Add second FK-514 Fax Kit for dual line fax |
| | | | capabilities. |
| FK-515 | A884W11 | Fax Kit for Lines 3 & 4 | Supports third and fourth fax line capabilities; Must have two (2) FK-514 Fax Kits for 1st |
| | | | and 2 nd Fax Lines; Add one FK-515 Fax Kit(s) for Line 3 and a second FK-515 for line 4. |
| | 100000000 | | One MK-742 Mount Kit required. |
| MK-742 | A886WY1 | FK-515 Fax Mount Kit | Mount Kit required to add K-515 Fax Kit(s) or Line 3 and Line 4 fax support. Only one |
| CD E01 | 4614506 | Stamp Unit | MK-742 Mount Kit required. |
| SP-501 Spare Fax Stamp | 4614511 | Spare TX Marker Stamp 2 | Installed on DSDF |
| <u> </u> | | Spare 1X Marker Stamp 2 | Installed on DSDF |
| CONTROLLER OPT | | Fiere Image Controller | Deguises Figure Controller Interface VitVI 516 Also requires UV 115 Units de Vit |
| IC-420 | ACDEWY1 | Fiery Image Controller | Requires Fiery Controller Interface Kit VI-516. Also requires UK-115 Upgrade Kit |
| UK-115 VI-516 | ACDFWY1 | Fiery Image Controller Mount Kit | Required to install IC-420 in C450i, C360i, C300i or C250i |
| | ACDHWY1 | Fiery Controller Interface | Interface Kit required for IC-420 Fiery Image Controller |
| ES-3000 | 45202146 | Spectrophotometer | Provides color measurement for calibration of IC-420 |

ACCESSORY OPTIONS FOR BIZHUB C3601/C3001/C2501 DIGITAL COLOR PRINTER/COPIER/SCANNER/FAX CON'T

| ACCESSORIES | ITEM NO. | DESCRIPTION | NOTES |
|----------------------|----------------|---|---|
| ADDITIONAL OPT | IONS | | |
| AU-102 | A0X9WY1 | Biometric Authentication Unit | Scans finger vein patterns to enable users to gain access to the device. Requires WT- 506 or WT-519 Working Table. |
| AU-204H | 7640013468 | Magnetic Stripe Card Reader | Allows authorized access to the MFP using Magnetic Stripe Cards. Requires WT-506 or WT-519 Working Table. |
| AU-205H | R5427000136466 | IC Card Reader | Allows access to the MFP via HID Proximity Cards. Working table recommended. Supports IC card types. |
| AU-211P | _ | CAC/PIV Solution with Certificate | Requires WT-506 or WT-519 Working Table. Contact your local Government Account Manager for information. |
| EK-608 | A88AWY2 | Local USB Interface Kit | Required to connect optional external keyboard, and supports Voice Guidance functions available with optional LK-104 v3. |
| EK-609 | A87DWY2 | Local USB Interface Kit | Required to connect optional external keyboard, provides Bluetooth connecticity support for mobile phone link and supports Voice Guidance funtions acailable with optional LK-104 v3. |
| EM-908 | ACDJWY1 | Solid State Drive | Provides additional 1 TB storage. |
| IM-102 | AC8XWY1 | Paper Type Detection Kit | Sensor detects orrect paper type automatically. |
| LK-104 v3 | A0PD017 | i-Option License Kit | Provides Voice Guidance functionality. Requires EK-608 or EK-609. |
| LK-106 | A0PD019 | i-Option License Kit | Provides Bar Code Font printing support. |
| LK-107 | A0PD01F | i-Option License Kit | Provides Unicode Font printing support. |
| LK-108 | A0PD11G | i-Option License Kit | Provides OCR Font printing support. |
| LK-110 v2 | A0PD11U | i-Option License Kit | Provides DOCX, XLSX format file conversion, Fax to searchable PDF, convert print data in box to compact PDF, combines LK-102 (encrypted PDF) & LK-105 (Searchable PDF/ OCR) functionality. Please note that if you install the LK-110 v3 on a device, you cannot install the LK-102 v3 on the same device. |
| LK-111 | A0PD01K | i-Option License Kit | Provides ThinPrint client support. |
| LK-116 | A0PDA11 | i-Option License Kit | BitDefender [®] antivirus provides real time scanning of all incoming and outgoing data. |
| LK-117* | TBD | i-Option License Kit | IP-Fax (T.38 fax) |
| MK-730 | A4MEWY2 | Banner Paper Guide | Enables automatic feeding of banner paper. Up to 10 banner sheets supported. |
| MK-735 | A4NMWY1 | Mount Kit | Internal Mount Kit for AU-205H. Required if these card readers are not mounted externally using the WT-506. |
| External Keyboard | 7640006869 | External Keyboard | Computer type keyboard for alphanumeric data entry (alternative to the standard QWERTY keyboard available on the MFP's LCD). Either EK-608 or EK-609 recommended. |
| KH-102 | A4NRWY2 | Keyboard Holder | Holds the optional QWERTY keyboard in place on the MFP. |
| KP-102 | AACJWY1 | 10-Key Pad | Optional 10 Key Pad. Supports Voice Guidance function available with optional LJ-104 v3 i-Option License Kit. Affixes to the right-hand side of the control panel. |
| SC-509 | ACDKWY1 | Copy Guard Kit (Copy Guard/Password Copy Protection) | Detects documents with Copy Protect patterns applied. Gives users the option to prevent copying sensitive documents or allows copying when password is entered. Dual Scan models require two SC-509 Security Kits. |
| UK-221 | ACDMWY1 | Wireless LAN Upgrade Kit | Provides wireless secure connection for printing, scanning and Authentication. |
| WT-506 | A0W4WY3 | Working Table | Required for AU-102 Biometric Unit, AU-204H Magnetic Stripe Card Reader, Au-205H IC Card Reader, and AU-211P CAC/PIV Solution and if these card readers are not mounted internally using the MK-735. |

* Coming soon

ACCESSORY OPTIONS FOR BIZHUB C3601/C3001/C2501 DIGITAL COLOR PRINTER/COPIER/SCANNER/FAX con't

Consumable Yields* *Based on 5% total converage

| CONSUMABLE | ITEM NO. | YIELD |
|--|--------------------|--------------------|
| DV-315K Developing Unit-Black | AAV703D | 1,000,000 |
| DV-315Y Developing Unit-Yellow | AAV708D | 1,000,000 |
| DV-315M Developing Unit-Magenta | AAV70ED | 1,000,000 |
| DV-315C Developing Unit-Cyan | AAV70KD | 1,000,000 |
| DR316K Drum-Black | AAV70RD | 245,000 |
| DR-316 Drum-Cyan/Magenta/Yellow | AAV70TD | 360i: 105,000 |
| | | 300i: 90,000 |
| | | 250i: 65,000 |
| TN328K Black Toner | AAV8130 | 28,000 |
| TN328Y Yellow Toner | AAV8230 | 28,000 |
| TN328M Magenta Toner | AAV8330 | 28,000 |
| TN328C Cyan Toner | AAV8430 | 28,000 |
| Waste Toner Box | AD1Y0Y1 | 300,000 |
| Fusing Unit | See Service Manual | 800,000 |
| Intermediate Image Transfer Kit | See Service Manual | 330,000 |
| Staples SK-602 (For FS-539, FS-539SD, FS-533, and Saddle Stitch Section of FS-540SD) | 14YK | 5,000 x 3 pkg/case |

| | | |
|--|------|--|
| | | |
| | | |
| | | |
| | | |
| | | |
| | | |
| | | |
| | | |
| | | |
| | | |
| | | |
| | | |
| | | |
| | | |
| | | |
| | | |
| | | |
| | | |
| | | |
| | | |
| | | |
| | | |



For complete information on Konica Minolta products and solutions, please visit: CountOnKonicaMinolta.com

© 2020 KONICA MINOLTA BUSINESS SOLUTIONS U.S.A., INC. All rights reserved. Reproduction in whole or in part without written permission is prohibited. KONICA MINOLTA, the KONICA MINOLTA logo and bizhub are registered trademarks or trademarks of KONICA MINOLTA, INC. All other product and brand names are trademarks or registered trademarks of their respective companies or organizations. All features and functions described here may not be available on some products. Design & specifications are subject to change without notice.

KONICA MINOLTA BUSINESS SOLUTIONS U.S.A., INC. 100 Williams Drive, Ramsey, New Jersey 07446 CountOnKonicaMinolta.com

